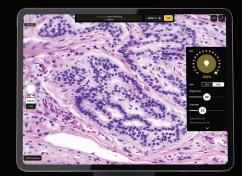




MEET REBEL

The Microscope to Challenge the Status Quo.

- Redefined Usability
- Redesigned Ergonomics
- Reimagined Workflow






Upright

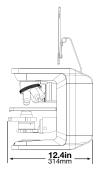




Inverted


Product Specifications

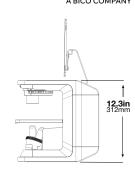




Camera

8MP CMOS color camera







Stand

Hybrid Microscope:

Performs both UPRIGHT and INVERTED observation modes

Removable display

Optional binocular module



Brightfield:

settings

Software

Repeatable camera and LED light

Touch interface for microscope and camera control

Measurement annotations: Length, Area, Cell Count, Scale Bar

Touch-based cell counting tool (up to 5 different cell types)

Downloads and updates available via App Store



Display

Apple iPad Pro:

12.9" Retina® display

2732 x 2048 (264 pixels/inch)

Full circular field of view as seen through conventional eyepieces

Touchscreen interface



Data

Transfer via:

USB

AirDrop® (iOS and Mac)

Seamless integration with file sharing and cloud storage apps (Dropbox™)



Optics

2x - 100x Plan Achromat and Plan Apochromat options

Brightfield and Phase Contrast capabilities

Extra Long Working Distance (ELWD) condenser available

High Resolution (High N.A.) Flip-out condenser available



www.discover-echo.com

Ergonomics

Remote Focus Controller for coarse / fine focus image acquisition and auto-exposure

TRUE ERGO TABLE by Labconco: Adjustable height table with flush mounted stage for improved workflow

REBEL Logic+ Biosafety Cabinet by Labconco: Flush mounted stage for improved workflow